

# Maximizing the Virtual Environment for a Dynamic PD Experience

**Jackie Bell** 

Fairfax County Public Schools

# **Virtual Environment Logistics**



Voice in the room



**Session Guide** 



Come from a place of curiosity



Parking Lot

# Wow ☐ Wonder ☐ Worry



# Wow Wonder Worry

When you think about facilitating virtual professional development, what are some wows, wonderings, or worries that you may have?

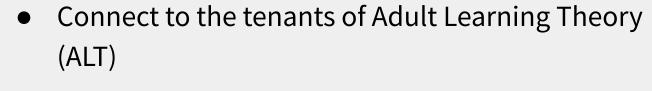






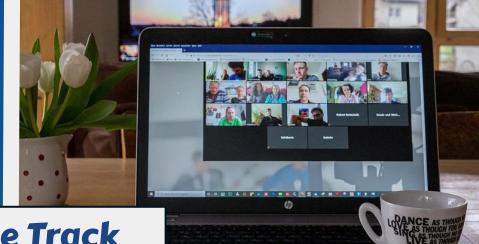
### **Outcomes**

## **Participants will:**





- Explore how ALT translates to the virtual environment
- Apply this learning to upcoming professional development



# Double Track Agenda



# **Key Components of Adult Learning**

What are three words you would use to describe impactful professional development you've experienced (face to face and/or virtual)?



# **Word Cloud**

M Mentimeter



# **Key Components of Adult Learning**

Relevant



**Practical** 



<u>Active</u>



**Positive** 



# Key Components of Adult Learning Theory in the Virtual Environment



# Relevant



- What is the urgency of this content?
- Given all the competing priorities, why is this content important?

# Practical



- What can be used tomorrow (or soon thereafter)?
- How complicated or how much time does a structure/activity take in proportion to achieving the outcome?
- How is the structure connected to the outcomes?
- What is practical for you to design in relation to the urgency?

# Active

- Which platform(s) would be most meaningful?
- What is the balance of collaboration and independent processing?
- Where might there be choice for participants?

# Positive



- How do I want my audience to feel at the end of this session?
- How am I being mindful of the current state of my audience?
- How might I encourage a positive state for learning?
- How am I giving myself grace?

# Ahas



# **Application**

As you think of an upcoming PD you will be facilitating, which component do you want to focus on?

- 1. Relevant
- 2. Practical
- 3. Active
- 4. Positive




# **Putting It All Together**

Revisit the double-track agenda. As you consider the structures or facilitator moves, how did they support the components of Adult Learning Theory?

# **Next Steps**

- 1. What are <u>3</u> things you are taking with you from today's learning?
- 2. Read "Behind the Scenes"
- 3. See you on November 18th!





Images from www.pexels.com Icons from <a href="http://handdrawngoods.com">http://handdrawngoods.com</a>